WT-SERIES TURBINE METERS





Water treatment Municipal Cooling water monitoring Industrial flow control

Features

- One moving part
- Low friction jewel bearings
- Field repairable
- Choice of materials
- Variety of displays and controls

This unique system of 3" to 8" turbine meters uses just one moving part, a precision helical rotor. Rotation of the rotor is electronically detected and processed. The high-quality jewel bearings and shafts minimize friction while providing long life in non-lubricating fluids. The entire rotor assembly can be easily removed for field service without removing the meter from the pipe.

WTP-400

WTP bodies are fabricated from Schedule 80 PVC fittings and WTS bodies from stainless steel tubing. The turbine insert on WTS meters is machined from a stainless steel casting. The WTP turbine insert is machined from a solid piece of PVC. Turbine rotors on all models are Kynar (PVDF).

WT meters can be ordered with various output options. The basic model (100) comes with pulse output only. An electronic display (Seametrics FT430/440) can be mounted on the 103 and 109 models to display flow rate and total (resettable or non-resettable), and provide a programmable pulse or 4-20 mA output. Other electronics options include a blind 4-20 mA transmitter (AO55) on the 102 model and a battery-powered (FT450) rate/totalizer plus pulse output for applications that lack power (107 model). All of these controls/displays can be mounted on the meter or remotely mounted on a wall or panel up to 2,000 feet away. WT-Series meters are compatible for use with other remote-mount Seametrics displays and controls as well.

Contact Your Supplier





Specifications*

		WTP			WTS			
Pipe Sizes		3", 4", 6"			3", 4", 6", 8"			
Materials Meter Body		PVC Schedule 80 fittings			304 Stainless steel (316 SS optional)			
	Turbine Insert	PVC			CF8 cast	stainless		
	Rotor	Kynar® (PVDF)			Kynar [®] (PVDF)			
	Shaft	Zirconia ceramic			Zirconia ceramic			
Bearings		Sapphire journal, ruby endstone			Sapphire journal, ruby endstone			
Cable		#22 AWG, 2000' max			#22 AWG, 2000' max			
Flanges		Optional (See dimensions)			150 lb. drilling			
Maximum Pressure		150 psi @ 75° F) (10 bar @ 24° C) (See chart)			200 psi (14 bar)			
Maximum Temperature		120° F (50° C) (See chart)			200° F (93° C)			
Accuracy		± 1% of full scale			± 1% of full scale			
Flow Rang	e (GPM)	3″	4″	6″	3″	4″	6″	8″
	Minimum	3	6	12	3	6	12	30
	Maximum	400	600	1200	400	600	1200	3000

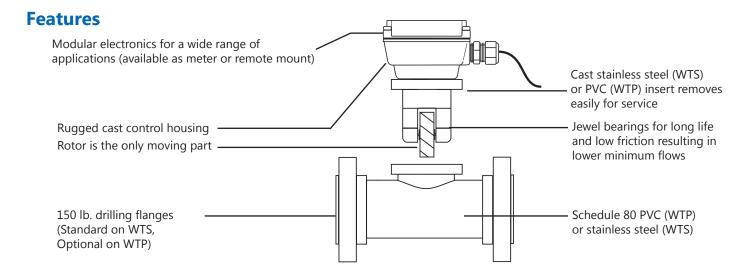
Kynar is a registered trademark of Arkema, Inc. * Specifications subject to change. Please consult our web site for current data (<u>seametrics.com</u>).

Electronics Options Specifications*

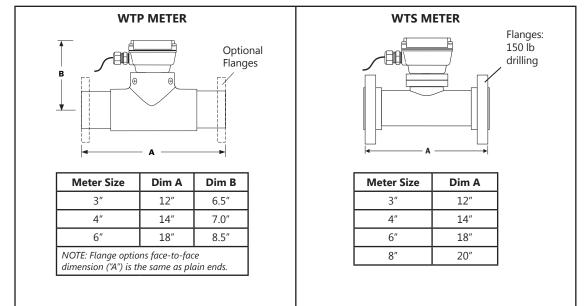
	WT100	WT102	WT103	WT107	WT109
Power	6-36 Vdc	24-36 Vdc (isolated)	7-30 Vdc	Battery (Lithium "C", 3.6V, replaceable)	7-30 Vdc, 4mA (4-20 mA when loop powered)
Electronic Display		A055	FT430	FT450	FT440
Pulse Out	0-160 pulse/sec. current sinking		Pulse scaled and pulse pass through	Pulse scaled	Pulse scaled
Analog Out		4-20 mA Loop			4-20 mA Loop
Rate			5-digit autorange	5-digit autorange	5-digit autorange
Total			8-digit	8-digit	8-digit
Memory			Non-volatile	Non-volatile	Non-volatile
Response Time		2-60 seconds, 90% full scale, (depending on input averaging)			
High/Low Alarm			Selectable on one output	Selectable on one output	Selectable on one output
Environmental		NEMA 4X, IP66	NEMA 4X, IP67	NEMA 4X, IP67	NEMA 4X, IP67
Regulatory	C C Mark	C E Mark	C E Mark	C E Mark	CEMark

WT-SERIES TURBINE METERS

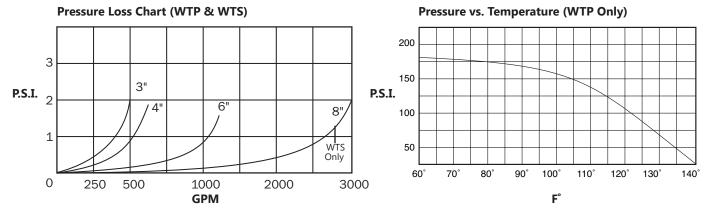




Dimensions

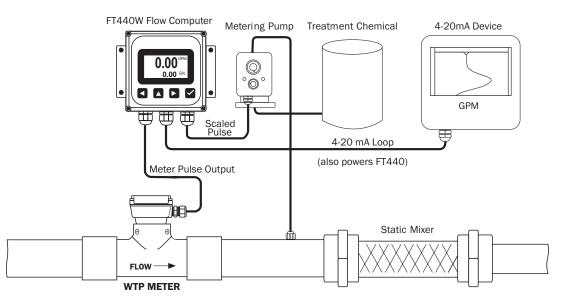


Pressure and Temperature





Typical Application



How to Order

MODEL PVC = WTP	ELECTRONICS Pulse Output = 100	SIZE	OPTIONS Micropower Sensor = -04
Stainless Steel = WTS	4-20 mA only = 102 Rate+Total/Pulse Scaled/ Pulse Pass Through = 103 Battery-Powered/Pulse = 107 Rate+Total/Pulse Scaled/ 4-20mA = 109	4" = -400 6" = -600 8" = -800 (WTS Only)	(For use with FT450W) 316 SS (WTS only) = -14 Flanged Ends (WTP) = -18 Tamper-evident = -32 Non-resettable total = -64 Hinged Display Cover = -126
ACCESSORIES Remote Rate and Total Inc Remote Blind 4-20 mA Cc		te Battery-Operated Rate/Totali te Pulse Divider = PD10W	izer = FT450W